BUILDING TRANSITION SURVEY REPORT

SURVEY DATES: DECEMBER 02 – 31, 2016

51 RESPONDENTS





PURPOSE & EXPECTED RESULTS

- Property Chair, Parker Johnson, seeks a high level of participation to ensure everyone has feedback and input in the decision.
 - Survey provides targeted feedback on building layout, purpose, and sizing from members and friends of the congregation while maintaining respondents' anonymity.
- Property Chair seeks measurable direction to guide future decisions for a new location. Feedback of majority to be used for future decisions on facility location, design, and access.
 - Survey provides measurable results to be used to guide future decisions.



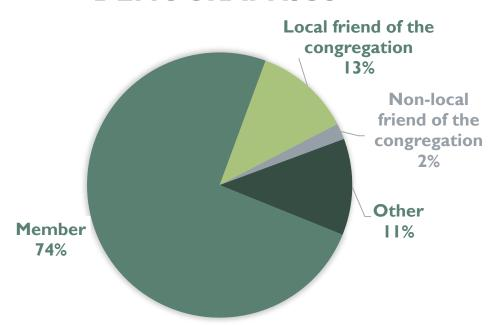
HOW TO READ THIS REPORT

- Don't forget the presenter notes! When viewing in PowerPoint, click 'View' and then 'Notes' at the top navigation bar in order to see helpful explanations and additional information.
- Many slides consist of two graphs. Aside from Slide 4, the graph on the left contains the combined feedback from respondents while the right side of the screen includes a breakdown of how participants responded by group (e.g. members, local friends of the congregation, non-local friends of the congregation, and other). Use the graph on the left for key takeaways and definitive statistics.
- Pay special attention to the bottom of each slide for key outcomes.
- Slide 7 contains a word cloud. The larger the word, the more times it was entered by respondents. Therefore, the larger the word is, the more support it received by respondents.

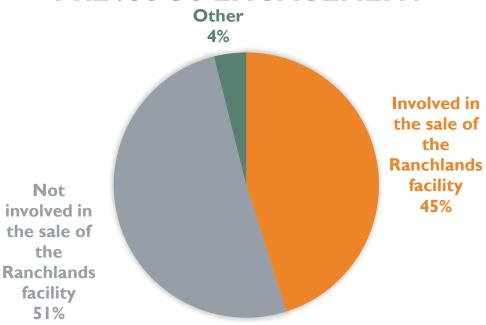




DEMOGRAPHICS



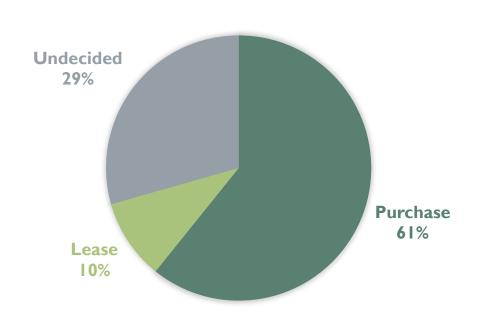
PREVIOUS ENGAGEMENT

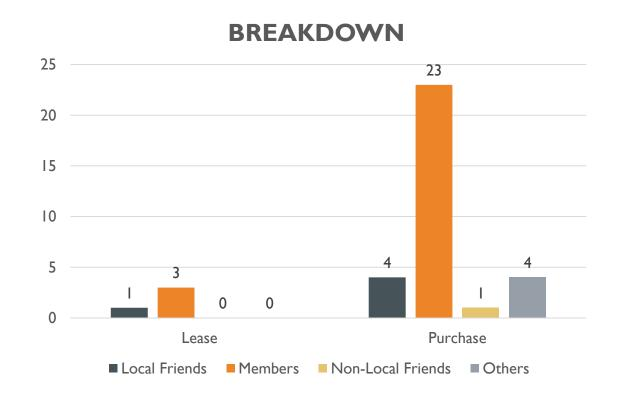


LEASE OR PURCHASE?



PROPERTY TYPE

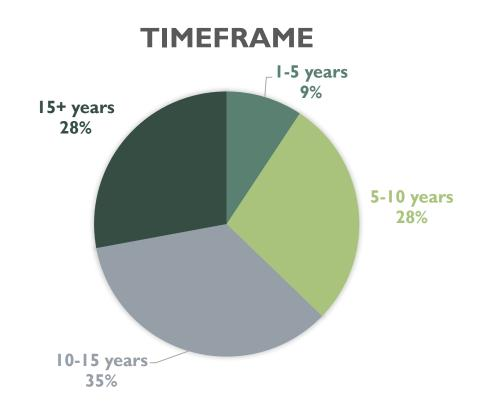


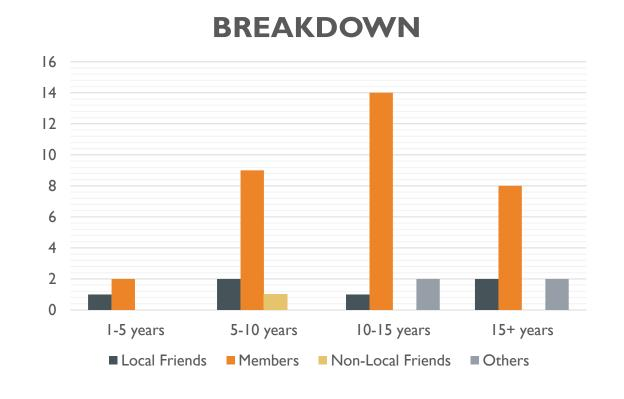


OUTCOME: Purchasing the next property will satisfy nearly 2/3 of respondents.

PROJECTED LENGTH OF TIME AT NEW LOCATION



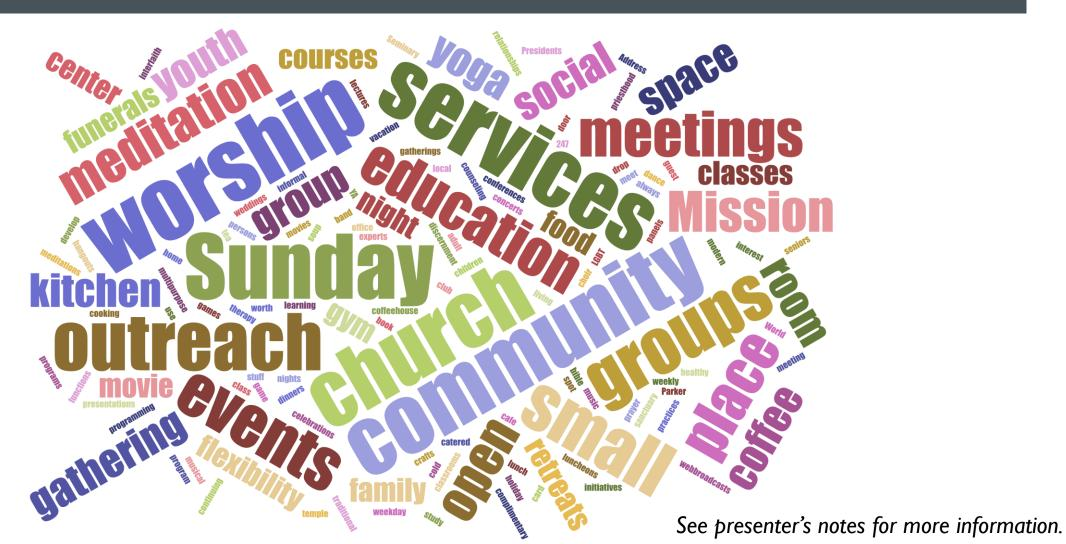




OUTCOME: A timeframe of 10-15+ years would satisfy 93% of respondents.

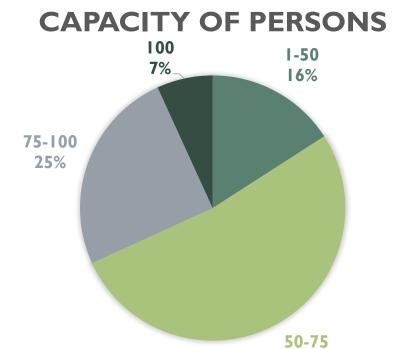


KEY ACTIVITIES TO BE HELD IN NEW LOCATION

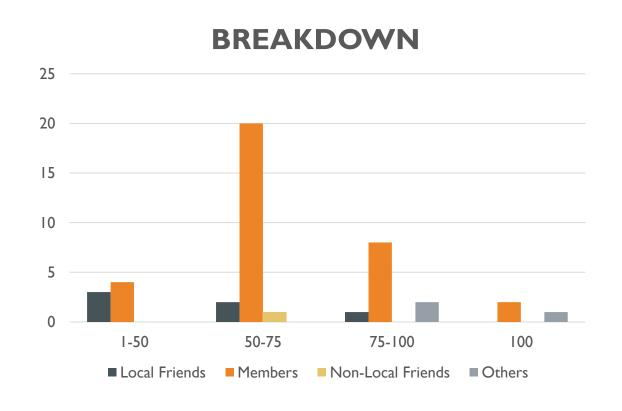








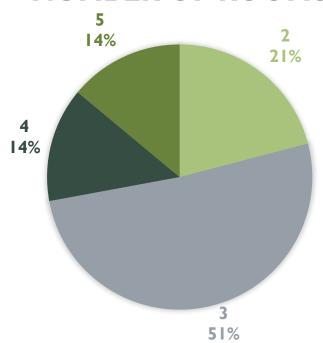
52%

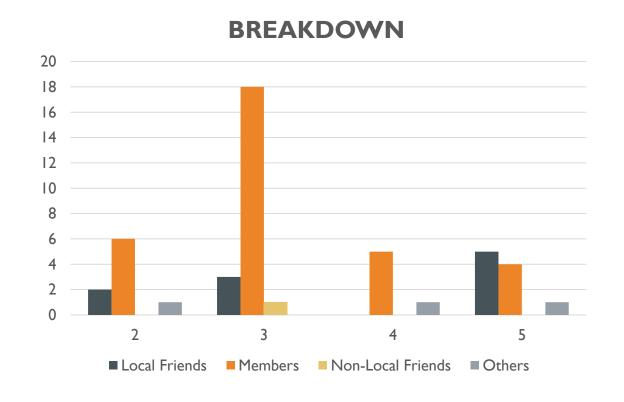


OUTCOME: A worship area with a capacity between 50-100 will satisfy 75% of respondents.



NUMBER OF ROOMS

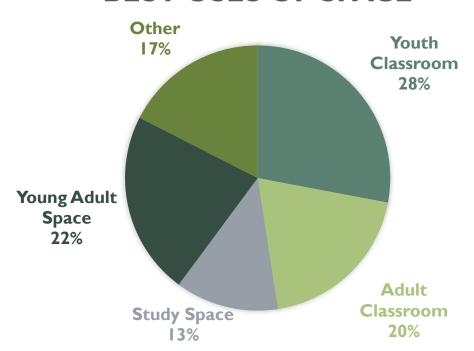




OUTCOME: Having no more than four rooms would satisfy 86% of respondents.



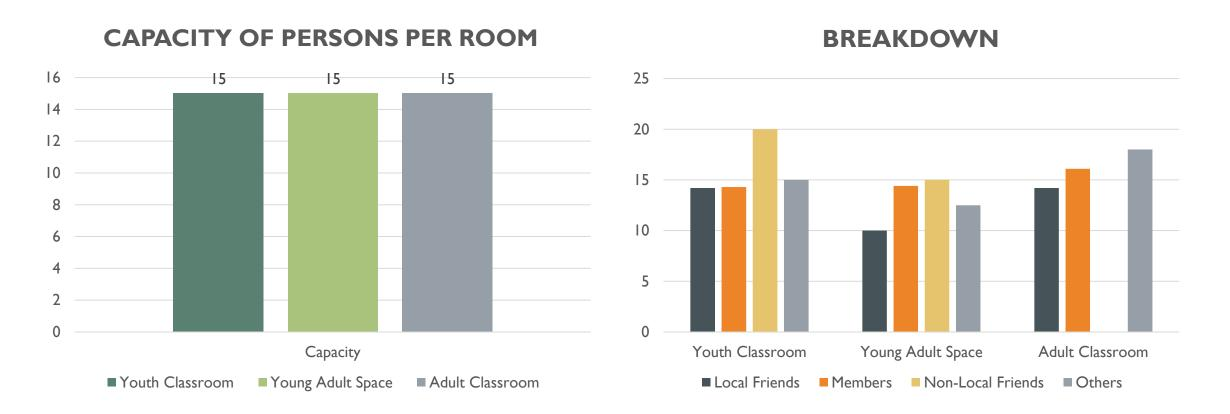
BEST USES OF SPACE



BREAKDOWN 35 30 25 20 15 10 Adult Study Space Young Adult Youth Other Classroom Space Classroom Local Friends Members Non-Local Friends Others

OUTCOME: The creation of a Youth Classroom, Young Adult Space, and Adult Classroom would satisfy 71% of respondents.

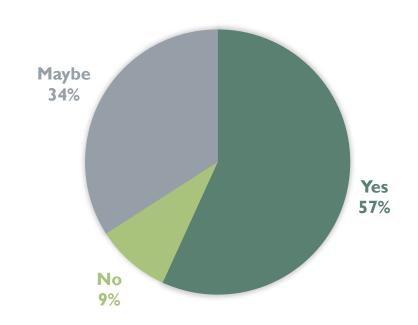


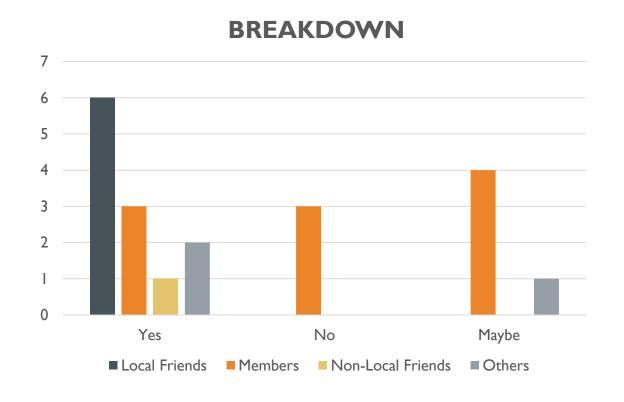


OUTCOME: Having a max. capacity of 15 persons per room would satisfy more than 90% of respondents.



DEDICATED OFFICE SPACE



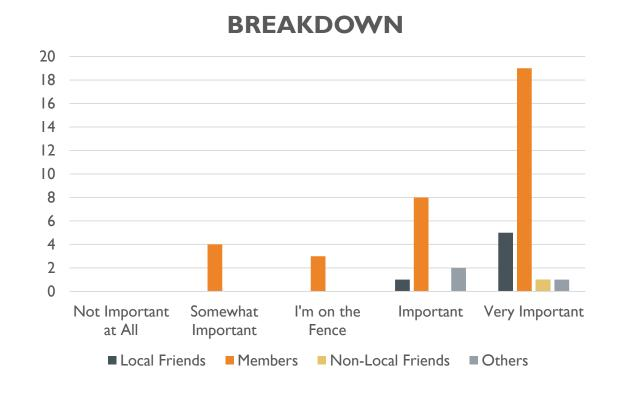


OUTCOME: Nearly 2/3 of respondents fully support a dedicated office space.

LEVEL OF SUPPORT FOR SOCIAL AREA



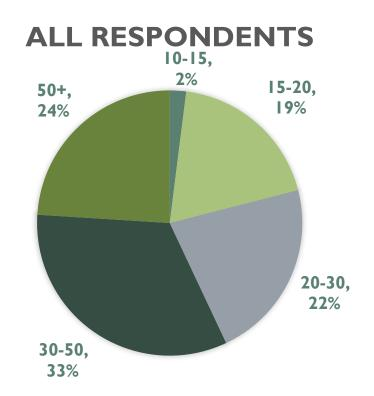
Very Important 25%

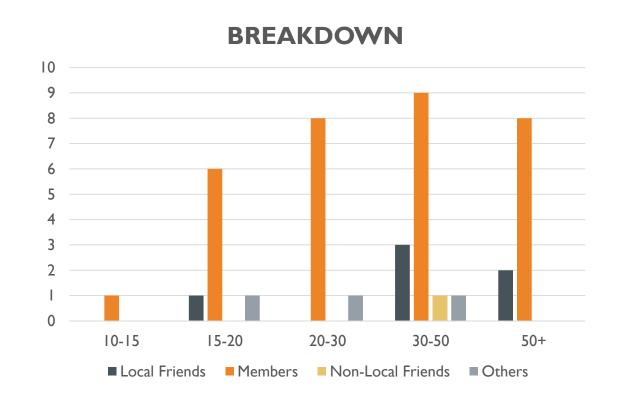


OUTCOME: The creation of a social area would satisfy 83% of respondents.





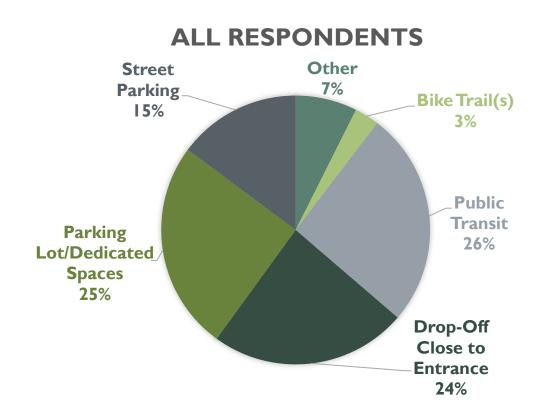


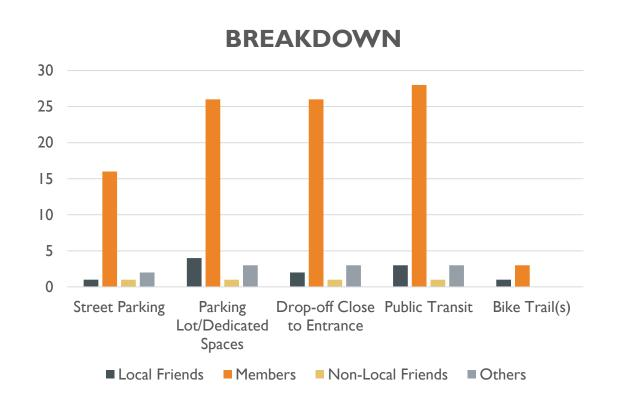


OUTCOME: Accommodating 50 or fewer persons would satisfy 80% of the congregation.





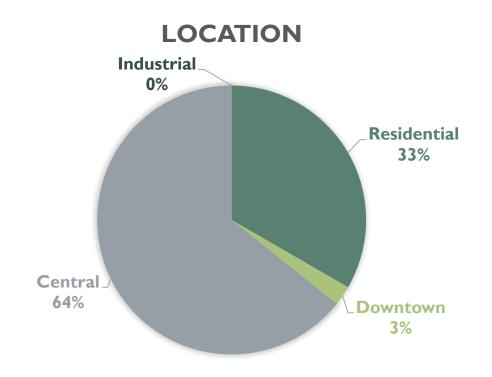


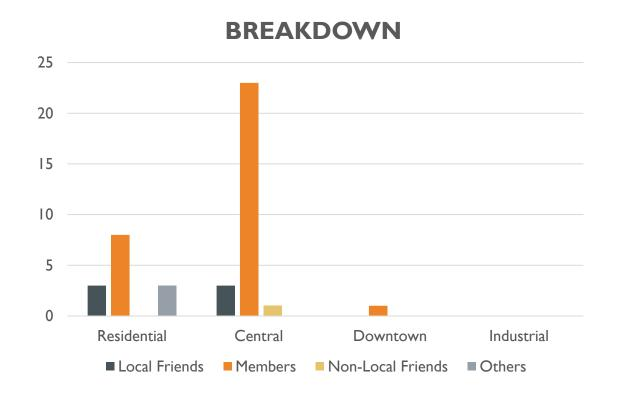


OUTCOME: Public Transit, Parking Lot/Dedicated Spaces, Drop-off Access Near Entrance would satisfy 75% of respondents.

LOCATION





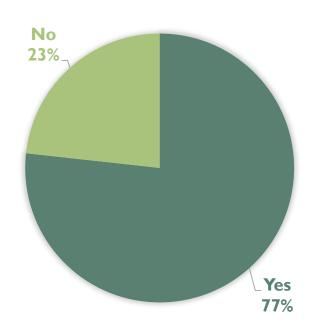


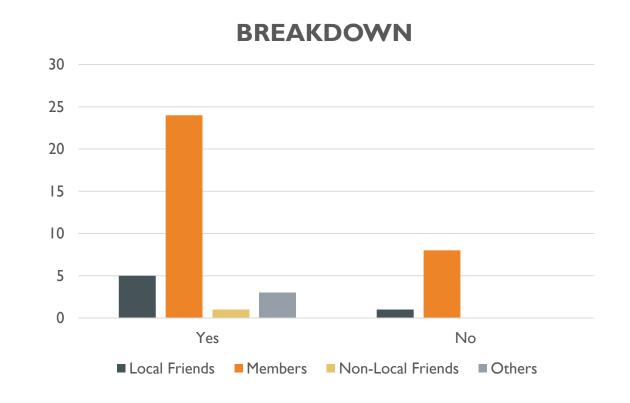
OUTCOME: A central location would satisfy more than 2/3 of respondents.



LEVEL OF SUPPORT FOR SHARED SPACE

LEVEL OF SUPPORT





OUTCOME: High level of support for sharing our space with compatible groups/activities



SUMMARY OF INITIAL SURVEY RESULTS

- Purchase of a new facility, expected to be needed for 10-15+ years.
- Worship area should accommodate 50-100
- Three classrooms/small meeting rooms (with many interested in also including a nursery):
 - Youth Classroom (10-15 persons)
 - Young Adult Space (10-15 persons)
 - Adult Classroom (10-15 persons)
- Dedicated office space
- Lobby/social area important (30-50 persons)



SUMMARY OF INITIAL SURVEY RESULTS

- Transportation (in order of support):
 - Near Public Transit
 - Parking Lot/Dedicated Spaces
 - Drop-off Near Entrance
- Central location
- Congregation should consider sharing space with compatible groups/activities

WHAT'S NEXT?





NEXT STEPS



Properties to Acquire Review Review Survey Models Congregation Property Engage Engage Church Task **Approvals Architect** Architect Realtor

Bring



THANK YOU FOR YOUR PARTICIPATION

Thank you for taking the time to participate in this survey!

Each response was carefully measured and included in this survey report. Our future location will be guided by the findings of this survey.